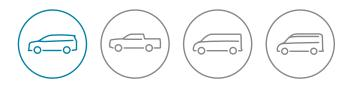
Specification of MIFA 9 JUNE 2023

MAXUS MIFA9 FEATURING MAXUS INTELLIGENCE ONBOARD

MIFA9



LO___O

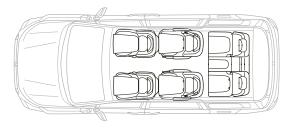


saicmaxus.co.uk | saicmaxus.ie MAXUS MIFA 9 90kWh

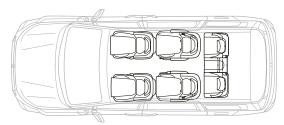
Basic Parameters	Elite	Luxury	Premium
Dimensions & Weights			
Length/Width/Height (mm)		5270 x 2000 x 1840	
Wheelbase (mm)		3200	
Seats		7	
CVW (kg)	2310	2410	2535
GVW (kg)	3000	3095	3095
GTM (kg)	3420	3520	3645
Towing capacity (kg)	1000	1000	1000
Maximum front axle load (kg)	1495	1495	1495
Maximum rear axle load (kg)	1700	1700	1700



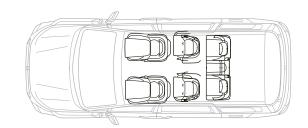
Basic Parameters	Elite	Luxury	Premium		
Load Space Volume (Litres) Cubic capacity of the	Load Space Volume (Litres) Cubic capacity of the maximum boot space with the seat backs up and seats backs down				
2nd and 3rd row seats up	466.2				
3rd row seats folded - second row up	1702.7				
2nd and 3rd row seats - folded	2017				
Cargo area length (mm) – 3rd row, 3rd row seats folded, 2nd & 3rd row seats folded	' 375-810(Third row sliding)/1380/2280				
Cargo area height (mm)		1090-1150			
Cargo area width between wheel arches (mm)		1144			
Rear hatch opening height (mm)		1859			
Rear hatch opening width (mm)		1275			



2nd and 3rd row seats up



3rd row seats folded - second row up



2nd and 3rd row seats - folded



Basic Parameters	Elite	Luxury	Premium
Electric			
Battery Type		Ternary Lithium Battery	
Battery Capacity		90 kWh	
WLTP Combine (miles)	273	270	267
WLTP Combine (km)	440	435	430
WLTP City (mph)	370	360	351
WLTP City (km)	595	580	565
Auxiliary Heating	With Heat Pump Auxiliary Heating		
Charge Mode		DC+AC	
Charger Power (kW)		11	
Reduction Gear		Single Reduction Gear	
Battery Heating Device		Standard	
Driven Wheels		Front	
Charging Time (AC 5-100%) h	8.5		
Charging Time (DC 30-80%) h	0.5		
Charging Device	Mode Two (5m) and Three (6m) Cable		
0-60 (MPH) 0-100(KPH)	9.9s		



saicmaxus.co.uk saicmaxus.ie	MAXUS MIFA 9 90kWh			
		1	D	
Basic Parameters	Elite	Luxury	Premium	
Technical				
Front Suspension	Mc	cpherson indepen-suspensio	on	
Rear Suspension	5	5 Bar Link indepen-suspension		
Maximum Power (kW)	180	180 @6000 min ⁻¹ 90 @9000 min ⁻¹		
Maximum Torque (N·m)		350		
Maximum Speed (km/h)		180		
Gear Shift Location		Steering Colum		
Transmission Type	Au	Automatic Final drive ratio 3.762		
Driving Mode		Sport/Normal/Eco		
Power Steering	Electric			
Steering Wheel Angle	4-Way Manual Adjustable Steering Wheel			
AUTO HOLD	Standard			
ESP	Standard			



Basic Parameters	Elite	Luxury	Premium
Exterior			
Front+Rear Electric Sunroof	-	-	S
104H 18x6 ½ J	S	-	-
105V 19x7 ½ J	-	-	S
105V 19x7 ½ J & Run Flat Tyres	-	-	-
Star-Style Spoke	S	-	-
Multi-Strip-Style Luxury Spoke	-	-	S
Double Six-Strip-Style	-	-	-
TPMS	S	S	S
TPMS	S	S	S



Basic Parameters	Elite	Luxury	Premium
Interior & Seating			
Interior Style		Standard (Black)	
Poly Urethane Steering Wheel	S	-	
Micro Fiber Leather Steering Wheel	-	S	S
Heated Steering Wheel	-	-	S
PVC Leather	S	-	-
Polyurethane + PVC Leather	-	S	-
Leather+PVC Leather	-	-	S
Driver Seat Manual 6-Way Adjustable	S	-	-
Driver Seat 8-Way Electric Adjustable & 4-Way Electric Power Lumbar Support	-	S	-
Driver Seat 8-Way Electric Adjustable & 4-Way Electric Power Lumbar Support+ Ventilation +Electrical Heating+Massage+Memory	-	-	S



Basic Parameters	Elite	Luxury	Premium
Interior & Seating			
Co-Driver 4-Way Adjustable Driver Seat-Manual	S	-	-
Co-Driver 4-Way Electric Adjustable Driver & 4-Way Electric Power Lumbar Support	-	S	-
Co-Driver 4-Way Electric Adjustable Driver&4-Way Electric Power Lumbar Support+Ventilation +Electrical Heating+Massage	-	-	S
Secondary Slip Single Seat (Manual Back+6-Way Bilateral Aemrest+No Splint)	S	-	-
Secondary Slip Single Seat (Electric Back+6-Way Bilateral Armrest+Electric Splint)+Heating+Massage+Ventilation	-	S	-
Secondary Slip Single Seat (With Luxury Chair)	-	-	S
Knitted Fabric With Foam Layer	S	S	-
Chamois Coated	-	-	S



Basic Parameters	Elite	Luxury	Premium
Comfort & Convenience			
Twin Manual Sliding Door	S	-	-
Twin Electrical Sliding Door	-	S	S
Manual Tail Gate	S	-	-
Power Tail Gate	-	S	S
Tail Gate Induction	-	S	S
Electric Heating Outside Rear View Mirror	S	-	-
Electrically-operatedIPower-foldable and Heated Door Mirrors, including Memory	-	S	S
B Pillar Commode handle (Standard)	S	-	-
B Pillar Commode handle (Full Size)	-	S	S
Green Glass	S	-	-
Gray Privacy Glass	-	S	S
Mobile Wirless Charging	-	S	S
Auto Front & Rear Air Conditioning	S	S	S
Air Cleaner	-	S	S



Windows-All Power with one touch up and down

PEPS (Passive Entey & Passive Start)

Two Smart Keys

saicmaxus.co.uk | saicmaxus.ie MAXUS MIFA 9 90kWh **Basic Parameters** Elite Premium Luxury **Entertainment & Communication** Front Screen Size (in) 7+12.3 Mobile Phone Mapping (iOS+Android) S S S Rear USB Interface S S S Bluetooth S S S DAB (Digital Audio Broadcasting) S S S S 6 Speakers 8 Speakers S 12 Speakers S 64 Color Atmosphere Light S S Side Door Step Light S S Front Door Step Light S S 220V Power Outlet S S Auto Front Wiper S S Rear Wiper S S S

S

S

S

S

S

S

S

S



Basic Parameters	Elite	Luxury	Premium
Converting & Conforty			
Security & Safety			
Front Airbag - Driver	S	S	S
Front Airbag - Passenger	S	S	S
Driver's Front & Passenger's Side Airbags+Driver's Far Side Airbag	S	S	S
Airbag Curtain	S	S	S
Seatbelts Reminder System (All Seats)	S	S	S
Three Point Safety Belt	S	S	S
Manual Anti-glare Interior Rearview Mirror	S	-	-
Automatic Anti-glare Interior Rearview Mirror	-	S	-
Streaming Media Rearview Mirror	-	-	S
5R1V Mode (ADAS)	S	S	S
Adaptive Cruise Control	S	S	S
ICA (Integrated Cruise Assist)	S	S	S
AEBS (Autonomous Emergency Braking System)	S	S	S
LDW & LKA System (Lane Departure Warning & Lane Keeping Assist System)	S	S	S
Lane Change Assist System	S	S	S



Basic Parameters	Elite	Luxury	Premium
Security & Safety			
Driver Fatigue Monitor System	S	S	S
Emergency Call System	S	S	S
SAS (Speed Assist System)	S	S	S
IHC(Intelligent Headlight Control)	S	S	S
Emergency Lane Keeping Assist System	S	S	S
RAEB (Rear Autonomous Emergency Braking System)	S	S	S
RCW (Rear Collection Warning System)	S	S	S
Adjustable Overspeed Alarm System	S	S	S
360° View Imaging	-	S	S
180° Rear View Imaging	S	-	-
Rear Radar	S	-	-
Front and Rear Radar	-	S	S
Standard Tool Kit	-	-	S
Standad Tool Kit (Including Tyre Repair kit)	S	S	-



Basic Parameters	Elite	Luxury	Premium
Lighting			
LED Headlight	S	S	S
LED Rear Fog Light	S	S	S
With Daytime Running Light	S	S	S
LED Front Reading Light	S	S	S
LED High Level Brake Light	S	S	S
Automatic Induction Light	S	S	S
LED Rear Light	S	S	S
Passanger Area Light	S	S	S
Luggage Light	S	S	S
Mifa 9 COLOUR PACK Metallic Paint (Factory Co	lour options)		
Mifa 9 COLOUR PACK BLANC WHITE (FOC)			
Mifa 9 COLOUR PACK OBSIDIAN BLACK			
Mifa 9 COLOUR PACK MICA BLUE			
Mifa 9 COLOUR PACK PEARL WHITE			
Mifa 9 COLOUR PACK DYNESTY RED			
Mifa 9 COLOUR PACK METEORIC LIME TWO TONE BLACK ROOF			
Mifa 9 COLOUR PACK GREEN LOTUS PURPLE TWO TONE BLACK ROOF			



Basic Parameters	Elite	Luxury	Premium
Warranty & Maintenance			
8 YEARS/200,000km (Battery)	S	S	S
5 YEARS/100,000km (Whole vehicle)	S	S	S
Others			
Warning Triangle	S	S	S
12V Power Outlet	-	S	S
Detachable Front Tow Hook	S	S	S
Rear Trailer Hitch Interface	S	S	S